APPENDIX A: DETAILS ARCHITECTURAL DETAILS

RFT B25-03 WASHROOM RENOVATIONS SUMMER 2025

ISSUED FOR **TENDER and BUILDING PERMIT**

MARCH 2025

TRILLIUM LAKELANDS DISTRICT SCHOOL BOARD





APPENDIX A - ARCHITECTURAL DETAILS

Sheet Number	Sheet Name
DSK 00.1	TABLE OF CONTENTS
DSK 01.1	ABBREVIATIONS
DSK 01.2	GRAPHIC REFERENC
DSK 01.4	MOUNTING HEIGHTS
DSK 01.5	CODE DIAGRAMS
DSK 01.56	HD - HOARDING WAL
DSK 03.1	CONCRETE SLAB REM
DSK 04.1	CB - CONCRETE BLOO
DSK 05.1	LINTEL ABOVE CEILI
DSK 05.2	LINTEL BELOW CEILI
DSK 05.2A	LINTEL BELOW CEILI
DSK 05.3	TYPICAL DOOR HEAD
DSK 07.1	FS-FIRESTOPPING
DSK 08.0	DOORS
DSK 08.1	DOOR FRAMES MASC
DSK 08.1A	DOOR FRAMES CONC
DSK 08.2	DOOR FRAMES STEE
DSK 09.0	P-PARTITION ASSEM
DSK 09.1	STEEL STUD ASSEME
DSK 09.2	TYP. DOOR HEAD AT
DSK 09.3	CEILING ASSEMBLIES
DSK 09.4	SHAFTWALL ASSEM
DSK 09.5	CEILING BULKHEAD
DSK 09.6	MEMBRANE CEILING
DSK 09.10	DOOR POCKET DETA
DSK 09.11	TILE ACCESSORIES
DSK 09.12	TILE BASE DETAILS
DSK 10.1	SIGNAGE
DSK 10.10	CHANGE TABLE DET
DSK 10.20	TYPICAL BARRIER FR

NTS

ENCE ITS

VALL ASSEMBLY REMEDIAL LOCK PARTITIONS EILING - RATED EILING - RATED EILING - NON RATED EAD

ASONRY DNCRETE GROUTED FEEL STUD SEMBLIES EMBLIES AT STEEL STUD LIES EMBLIES ΑD ING FIXTURE ENCLOSURE TAIL

DETAILS R FREE STALL

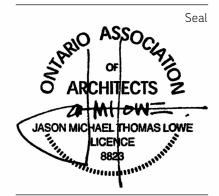


RFT B25-03 WASHROOM UPGRADES SUMMER 2025

ISSUED FOR

TENDER and BUILDING PERMIT

MARCH 2025



3/25/2025 2:48:34 PM
RFT B25-03
JL
JLA

Revisions

Title TABLE OF CONTENTS

Sheet

DSK 00.1

ABBREVIATIONS

ACT ACOUSTIC CEILING THE

ADJUSTABLE ADJ AFE ABOVE FINISHED FLOOR ALU ALUMINUM ANOD ANODIZED B/B BACK TO BACK BB BULLETIN BOARD BABY CHANGE TABLE BCT BD BOARD BLDG BUILDING BLKG BLOCKING BM BEAM BSMT BASEMENT CG CORNER GUARD CAST IN PLACE CIP C.J CONTROL JOINT CL CENTRE LINE CLR CLEAR CMU CONCRETE MASONRY UNIT CO CLEANOUT COL COLUMN CONSTR CONSTRUCTION CONT CONTINUOUS COORD COORDINATE CORR CORRIDOR CPT CARPET СТ CERAMIC TILE CENTRE CTR CU CUBIC D DEEP, DEPTH DBL DOUBLE DEG DEGREE DEMO DEMOLISH, DEMOLITION DEPT DEPARTMENT DET DETAIL DF DRINKING FOUNTAIN DIA DIAMETER DIAG DIAGONAL DIFF DIFFUSER DIM DIMENSION DISP DISPENSER DIV DIVISION DO DOOR OPENING DWG DRAWING DWV DRAINAGE, WASTE AND VENT Е EAST ΕA EACH ELEC ELECTRICAL EMER EMERGENCY ENCL ENCLOSURE EO ELECTRICAL OUTLET EOS EDGE OF SLAB FP FLECTRICAL PANEL ETC ETCETERA E/W EACH WAY EXC EXCAVATION, EXCAVATE FXH FXHAUST EXIST EXISTING EXP EXPANSION EXPO EXPOSED EXT EXTERIOR, EXTERNAL F/ FACE OF F/F FACE TO FACE FΔ FIRE ALARM FAAP FIRE ALARM ANNUNCIATOR PANEL FAB FABRIC FABR FABRICATE(ED) FACP FIRE ALARM CONTROL PANEL FC FIRE CABINET FLOOR DRAIN FD FDN FOUNDATION FE FIRE EXTINGUISHER

FEC

FIRE EXTINGUISHER CABINET

FE FINISHED FLOOR FFE FINISHED FLOOR ELEVATION FHC FIRE HOSE CABINET FHVC FIRE HOSE VALVE CABINET FIN FINISH(FD) FIXT FIXTURE FLEX FLEXIBLE FLR FLOOR FM0 FINISHED MASONRY OPENING FO FINISHED OPENING FP FIRE PROTECTION FS FRAME SIZE FT FOOT, FEET FTG FOOTING FURN FURNITURE FURR FURRING GΑ GUAGE GALV GALVANIZED GB GRAB BAR GEN GENERAL GL GLASS GWB GYPSUM WALL BOARD н HIGH HB HOSE BIBB HDF HIGH DENSITY FIBREBOARD HDWR HARDWARF HDWD HARDWOOD нм HOLLOW METAL HO HOLD OPEN HORIZ HORIZONTAL HP HIGH POINT HR HOUR ΗT HEIGHT HTG HEATING HTR HEATER HVAC HEATING, VENTILATION, AIR CONDITIONING HW HOT WATER HYD HYDRANT ID INSIDE DIAMETER IN INCH, INCHES INCAND INCANDESCENT INCL INCLUDED, INCLUDING INSUL INSULATION INT INTERIOR INV INVERT JAN JANITOR JT JOINT KD KNOCK DOWN KO KNOCK OUT KPL KICK PLATE 1 LONG, LENGTH LAM LAMINATED LAV LAVATORY LB(S) POUND(S) 1 F LINEAR FOOT, FEET LH LEFT HAND LKBL LOCKABLE LKR LOCKER LONG LEG HORIZONTAL LLH LLV LONG LEG VERTICAL IP LOW POINT LTG LIGHTING LVL LEVEL LVR LOUVRE LWC LIGHT WEIGHT CONCRETE MFTRF m MILLIMETRE mm MAINT MAINTENANCE MAS MASONRY MATL MATERIAL MAX MAXIMUM MDF MEDIUM DENSITY FIBREBOARD

MECH MECHANICAL MEMB MEMBRANE MEZZ MEZZANINE MECHANICAL, ELECTRICAL, PLUMBING MEP MER MANUFACTURER MANHOLE ΜН MIN MINIMUM MIRR MIRROR(ED) MISC MISCELLANEOUS MKR BD MARKER BOARD MASONRY OPENING MO MP MID POINT MTD MOUNTED MTG MEETING MTL METAL MULL MULLION MVBL MOVABLE Ν NORTH N/A NOT APPLICABLE NIC NOT IN CONTRACT NO NUMBER NOM NOMINAL NTS NOT TO SCALE 0/0 OUT TO OUT ΛA OVERALL 00 ON CENTRE OD OUTSIDE DIAMETER OF OUTSIDE FACE OWNER FURNISHED-CONTRACTOR INSTALLED OFCI OWNER FURNISHED-OWNER INSTALLED OFOI OFD OVERFLOW DRAIN OFF OFFICE OH OVERHEAD OPH OPPOSITE HAND OPNG OPENING 0PP OPPOSITE OTB OPEN TO BELOW PA PUBLIC ADDRESS PARTICI E BOARD PBD PB0 PROVIDED BY OWNER PRE-CAST PC PCARB POLYCARBONATE PFRF PERFORATED PERP PERPENDICULAR PF PAINT FINISH PGBD PEGBOARD PL PLATE PLAM PLASTIC LAMINATE PLYWD PLYWOOD PME PAINT TO MATCH EXISTING PNL PANEL POL POLISHED PR PAIR PRFF PREFINISHED PRKG PARKING PROJ PROJECT(ED) PROP PROPERTY PSF PRESSED STEEL FRAME PSI POUNDS PER SQUARE INCH PT PORCELAIN TILE PTD PAPER TOWEL DISPENSER PTN PARTITION PVG PAVING QUARRY TILE QT ΩTQ QUANTITY R THERMAL RESISTANCE RAD RADIUS RB RUBBER BASE RCP REFLECTED CEILING PLAN RD ROOF DRAIN REC RECESSED RECEPTACLE RECP REF REFERENCE

RFINF

REINFORCED

REOD REQUIRED RESIL RESILIENT REV REVISION REVISED RFG ROOFING RESILIENT FLOORING RF RH RIGHT HAND RM ROOM RO ROUGH OPENING RIGHT OF WAY ROW RTF RUBBER TILE FLOOR RVL REVEAL RUB RUBBER RAIN WATER LEADER RWL S SOUTH SAB SOUND ATTENUATION BATT SAN SANITARY SC SOLID CORE SCHED SCHEDULE SD SOAP DISPENSER SEC SECURITY SECT SECTION SF SQUARE FOOT, FEET SGL SINGLE SHR SHOWER SHT SHEET SIGN SIGNAGE SIM SIMII AR SANITARY NAPKIN DISPENSER SND SPDL SPANDREI SPEC SPECIFICATION SPKR SPEAKER SPKLR SPRINKLER SQ SQUARE SS STAINLESS STEEL SSM SOLID SURFACE MATERIAL STA STATION STC SOUND TRANSMISSION CLASS STD STANDARD STL STEEL STN STONE STORAGE STOR STP STANDPIPE STRUCT STRUCTURAL SUSP SUSPENDED SV SHEET VINYI SYM SYMMETRICAL Т TREAD TOP OF T/0 T/B TOP AND BOTTOM T&G TONGUE AND GROOVE TD TOWEL DISPENSER TEL TELEPHONE TEMP TEMPORARY TERR TERRAZZO THK THICK TRHI D THRESHOLD ΤI TENANT IMPROVEMENT TACKBOARD TKBD TOP OF CONCRETE TOC TOP TOP OF PARAPET TOR TOP OF ROOF TOS TOP OF STEEL TMPD TEMPERED TOPO TOPOGRAPHIC TPD TOILET PAPER DISPENSER TRTD TREATED ΤV TELEVISION TACTILE WARNING STRIP TWS TYP TYPICAL U HEAT TRANSFER COFFFICIENT UNDER CABINET UC UNDER CABINET LIGHTING UCL UGND UNDERGROUND UNIT HEATER UH ULC UNDERWRITER'S LABORATORIES CANADA UNEXC UNEXCAVATED

UNLESS NOTED OTHERWISE UNO **HR** LIRINΔI US UNDERSLAB UTII UTILITY VB VINYL BASE VCT VINYL COMPOSITE TILE VAPOUR DIFFUSION RETARDER VDR VENTILATION VENT VERTICAL VERT VEST VESTIBULE VERIFY IN FIELD VIF VOL VOLUME VNR VENEER VT VINYL TILE VINYL WALL COVERING VWC W WEST W/ WITH W/0 WITHOUT WATER CLOSET, TOILET WC WD WOOD WG WALL GUARD WH WATER HEATER WIN WINDOW WM WIRE MESH WATERPROOFING WP WPSF WELDED PRESSED STEEL FRAME WΤ WFIGHT WW WELDED WIRE FABRIC WWM WELDED WIRE MESH ΥD YARD ΖN ZINC

UNFIN UNFINISHED



RFT B25-03 WASHROOM UPGRADES SUMMER 2025

ISSUED FOR

TENDER and BUILDING PERMIT

MARCH 2025



3/25/2025 2:48:34 PM
RFT B25-03
JL
JLA

Revisions

Sheet

GRAPHIC SYMBOL LEGEND

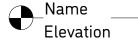




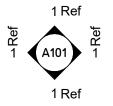
GRIDLINE



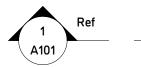
FLOOR LEVEL/ELEVATION



INTERIOR ELEVATION REFERENCE



SECTION REFERENCE

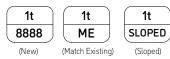


ROOM IDENTIFICATION

Room name

101

CEILING FINISH REFERENCES



DOOR IDENTIFICATION

(101)

CENTRE LINE

REVISION

∕1∖

Ę







WALL/PARTITION TAG

(1t)





BREAKLINE



WALL CONSTRUCTION



NEW



EXIST NEW \leftarrow \rightarrow

KEYNOTE TAG

123456.TAG

TEXT ANNOTATION



WORKING/LAYOUT POINT

• WP





TILE OR STONE IN SECTION

PLAN

- DOOR ACTUATOR BUTTON (DAB)
- t**[**●] PUSH TO LOCK BUTTON (PL)
- ¢£ EMERGENCY CALL BUTTON (ECB)
- ÷Μ ASSISTANCE REQUIRED LIGHTED SIGN (AR)
- -¥K FA STROBE (FAS)

REFLECTED CEILING PLAN

 \bigcirc FA SMOKE DETECTOR (SD) \bigcirc OCCUPANCY SENSOR (OS) QS) EMERGENCY LIGHT REMOTE DOUBLE HEAD (BUR) EMERGENCY LIGHT BATTERY UNIT DOUBLE HEAD (BU) F EMERGENCY LIGHT REMOTE SINGLE HEAD (BUR)




PA SPEAKER (PA)

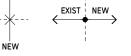
ELEVATION

- DECORA STYLE SWITCH 00 RECEPTACLE ٥ SWITCH ۰ DATA/COMMUNICATIONS
- **BLANK COVER PLATE**
- HIDDEN RECEPTACLE
- 6. DOOR ACTUATOR BUTTON (DAB)
- PL PUSH TO LOCK BUTTON (PL)
- EC EMERGENCY CALL BUTTON (ECB)
- EMERGENCY CALL LIGHT (ECL)
- EMERGENCY CALL SIGN (ECS)
- \mathbb{H} ASSISTANCE REQUIRED LIGHTED SIGN (AR)
- -11 FA STROBE

DETAIL

n	SEALANT ON FOAM BACKER
	AIR BARRIER VAPOUR BARRIER
<u> </u>	16mm GYPSUM BOARD
	16mm TILEBACKER BOARD

















MATERIALS

CONCRETE BLOCK

HORIZONTAL GRATING

VERTICAL GRATING

WOOD

MASONRY

CONCRETE

EXISTING SOILS

EXISTING CONSTRUCTION TO REMAIN

ALUMINUM IN SECTION

GROUT/GYPSUM BOARD

STEEL IN SECTION

RIGID INSULATION

GRAVEL

APPROXIMATE EXTENT OF CONCRETE SLAB CUTTING

PLYWOOD





DEMOLISHED CONSTRUCTION



RFT B25-03 WASHROOM UPGRADES SUMMER 2025

ISSUED FOR

TENDER and BUILDING PERMIT

MARCH 2025



DATE:	3/25/2025 2:48:34 PM
PROJECT NO:	RFT B25-03
DRAWN:	JL
CHECKED:	Checker

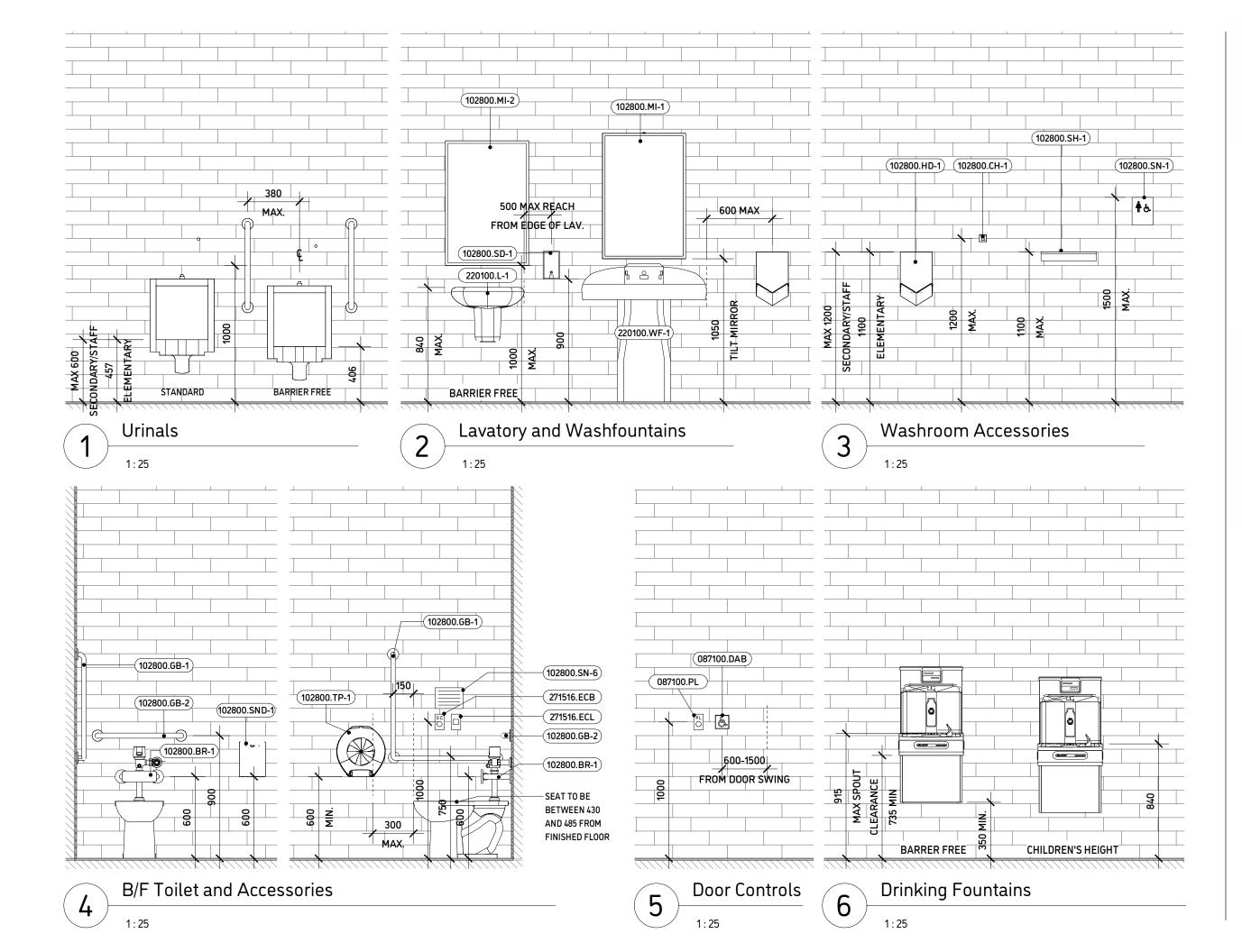
Revisions

Title **GRAPHIC** REFERENCE

Sheet

DSK 01.2

ER ROD






ISSUED FOR

TENDER and BUILDING PERMIT

MARCH 2025

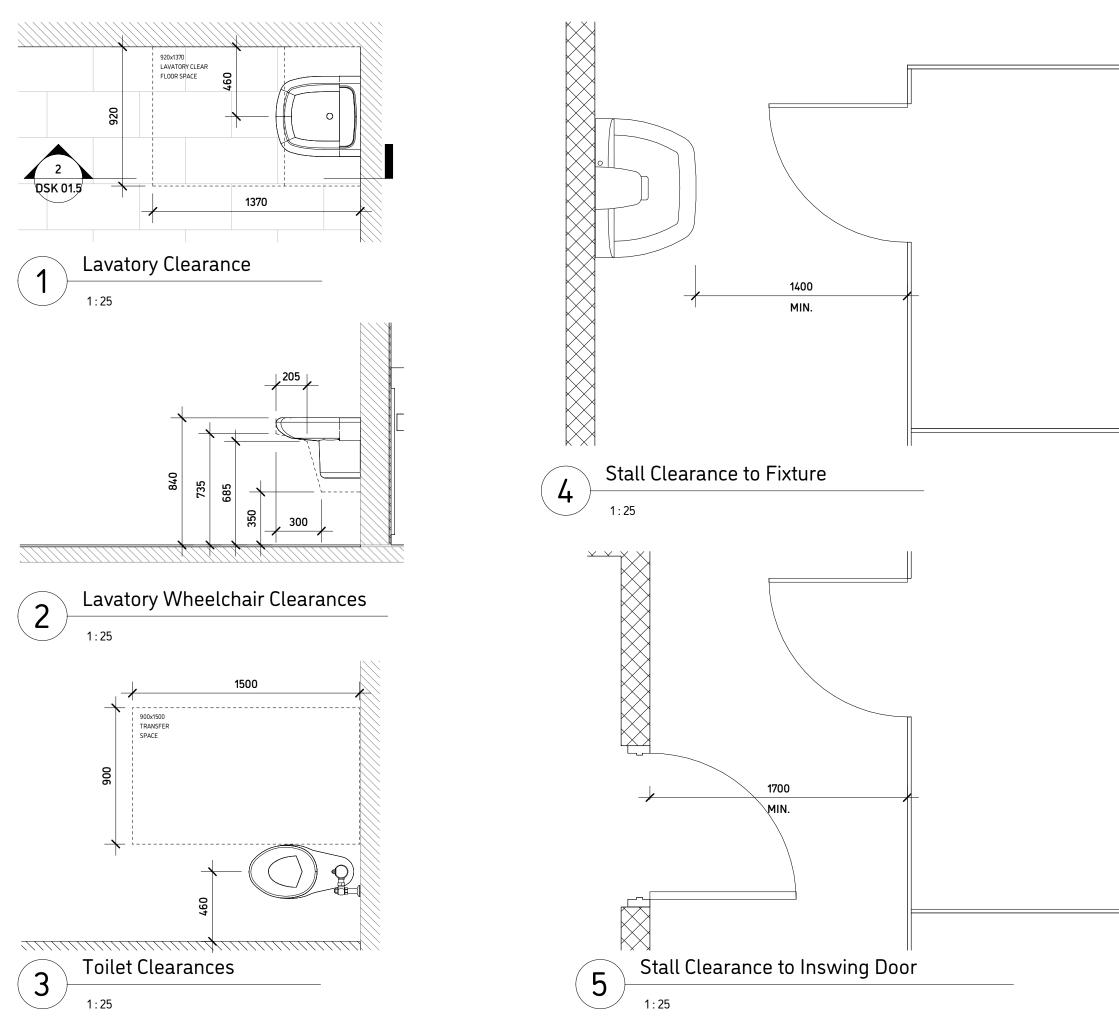


3/25/2025 2:48:36 PM
RFT B25-03
JL
JLA

Revisions

MOUNTING HEIGHTS

Sheet





ISSUED FOR

TENDER and BUILDING PERMIT

MARCH 2025



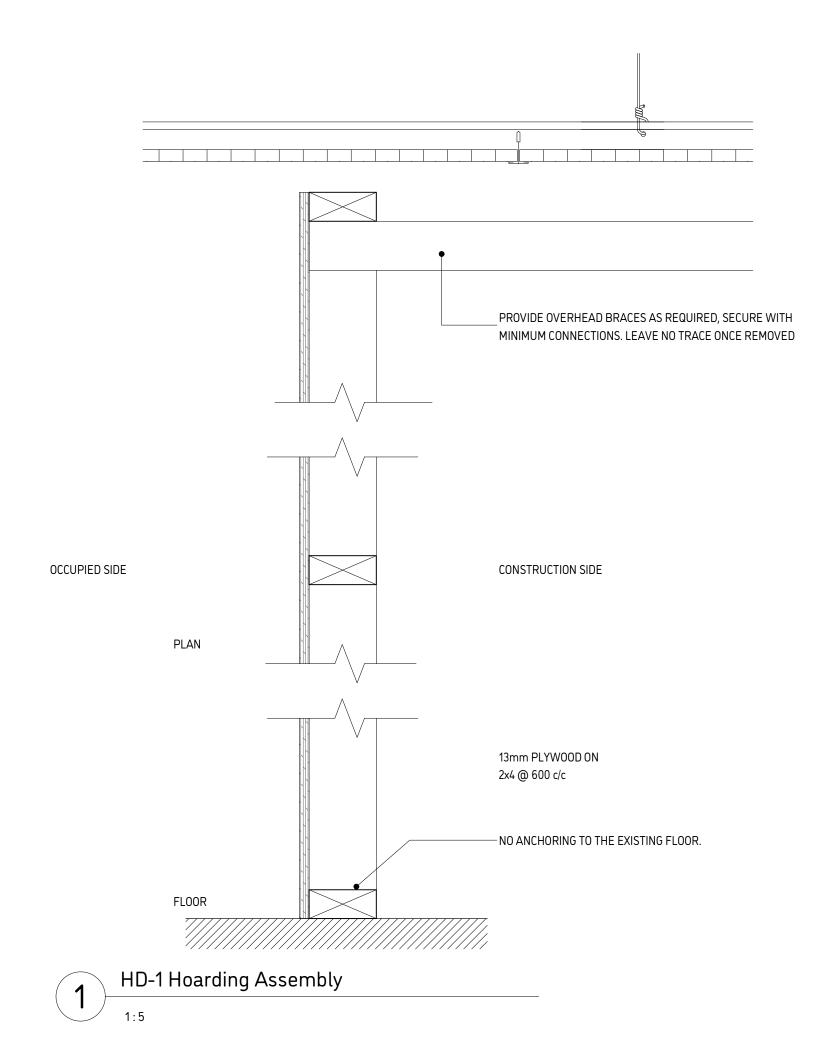
3/25/2025 2:48:37 PM
RFT B25-03
JL
JLA

Revisions

CODE DIAGRAMS

Sheet








ISSUED FOR

TENDER and BUILDING PERMIT

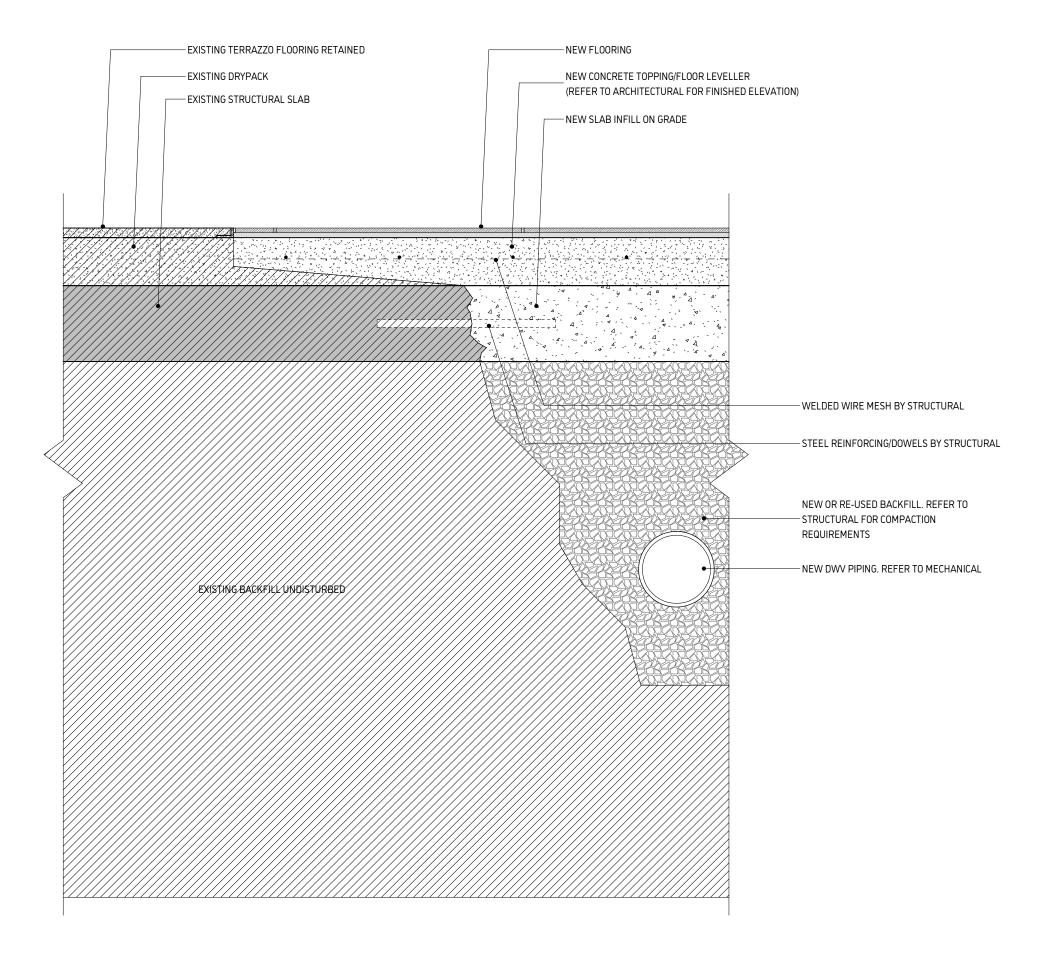
MARCH 2025



DATE:	3/25/2025 2:48:37 PM
PROJECT NO:	RFT B25-03
DRAWN:	JL
CHECKED:	JLA

Revisions

Title HD - HOARDING WALL ASSEMBLY Sheet






ISSUED FOR

TENDER and BUILDING PERMIT

MARCH 2025



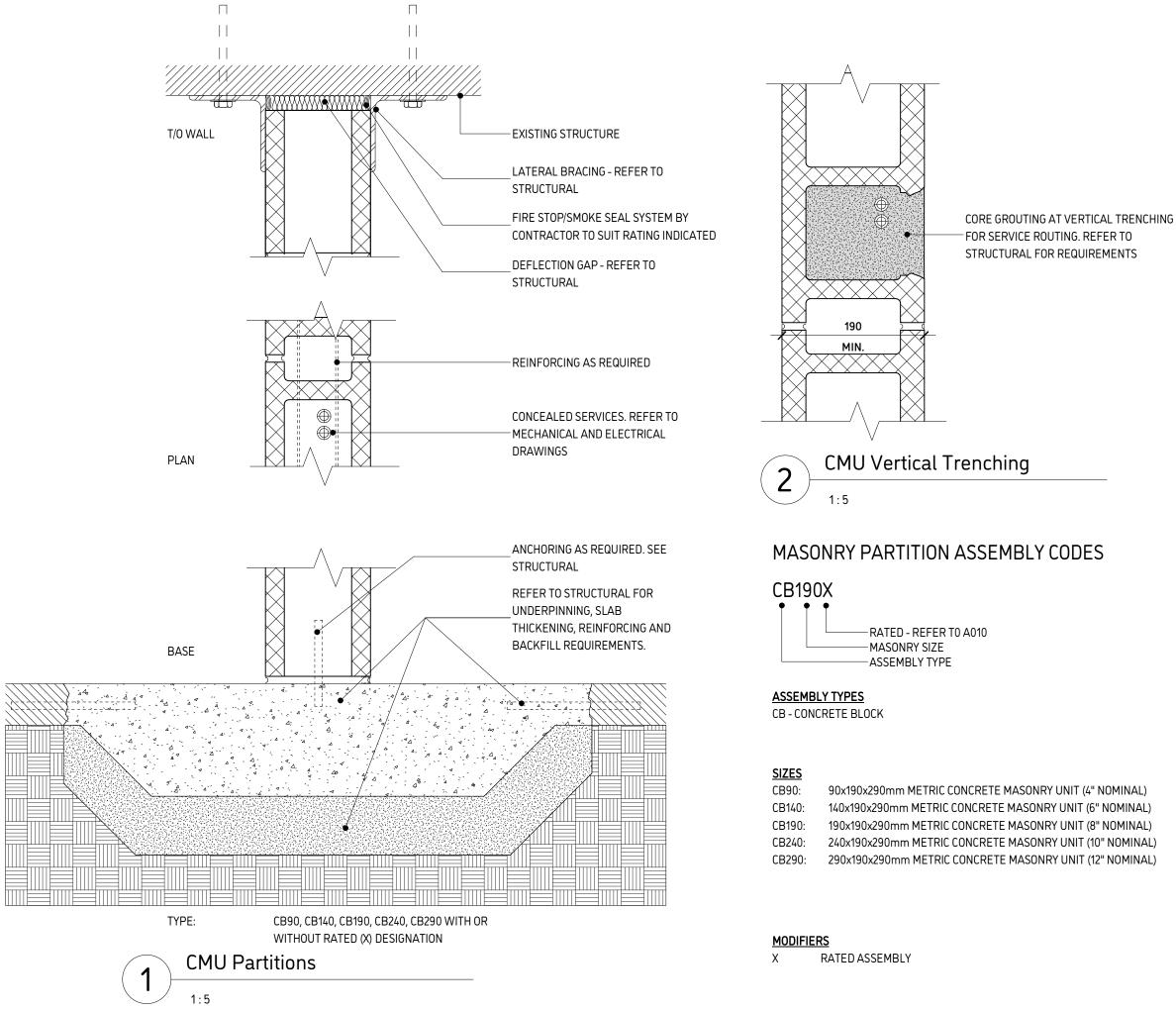
DATE:	3/25/2025 2:48:37 PM
PROJECT NO:	RFT B25-03
DRAWN:	JL
CHECKED:	Checker

Revisions

CONCRETE SLAB REMEDIAL

Sheet

DSK 03.1





ISSUED FOR

TENDER and BUILDING PERMIT

MARCH 2025

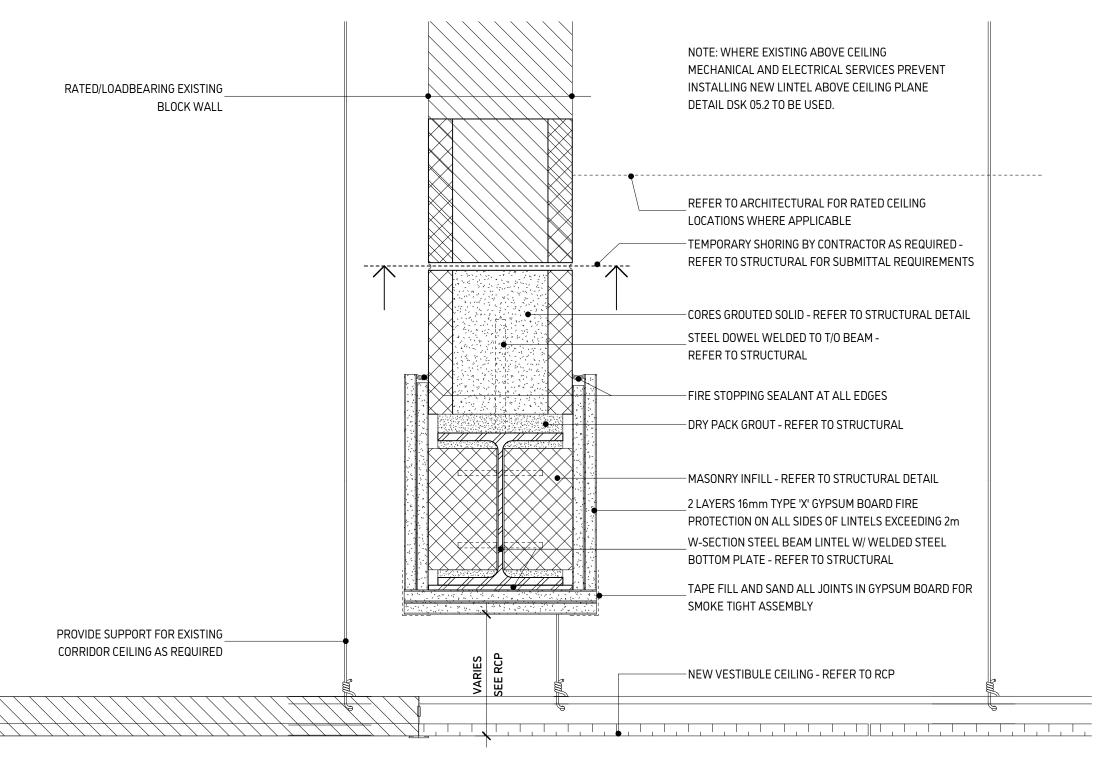


DATE:	3/25/2025 2:48:37 PM
PROJECT NO:	RFT B25-03
DRAWN:	JL
CHECKED:	JLA

Revisions

Title **CB - CONCRETE BLOCK** PARTITIONS Sheet

DSK 04.1



CORRIDOR

WASHROOM VESTIBULE

Section Detail Corridor Lintel - Above Ceiling Condition

1:5

1



RFT B25-03 WASHROOM UPGRADES SUMMER 2025

ISSUED FOR

TENDER and BUILDING PERMIT

MARCH 2025



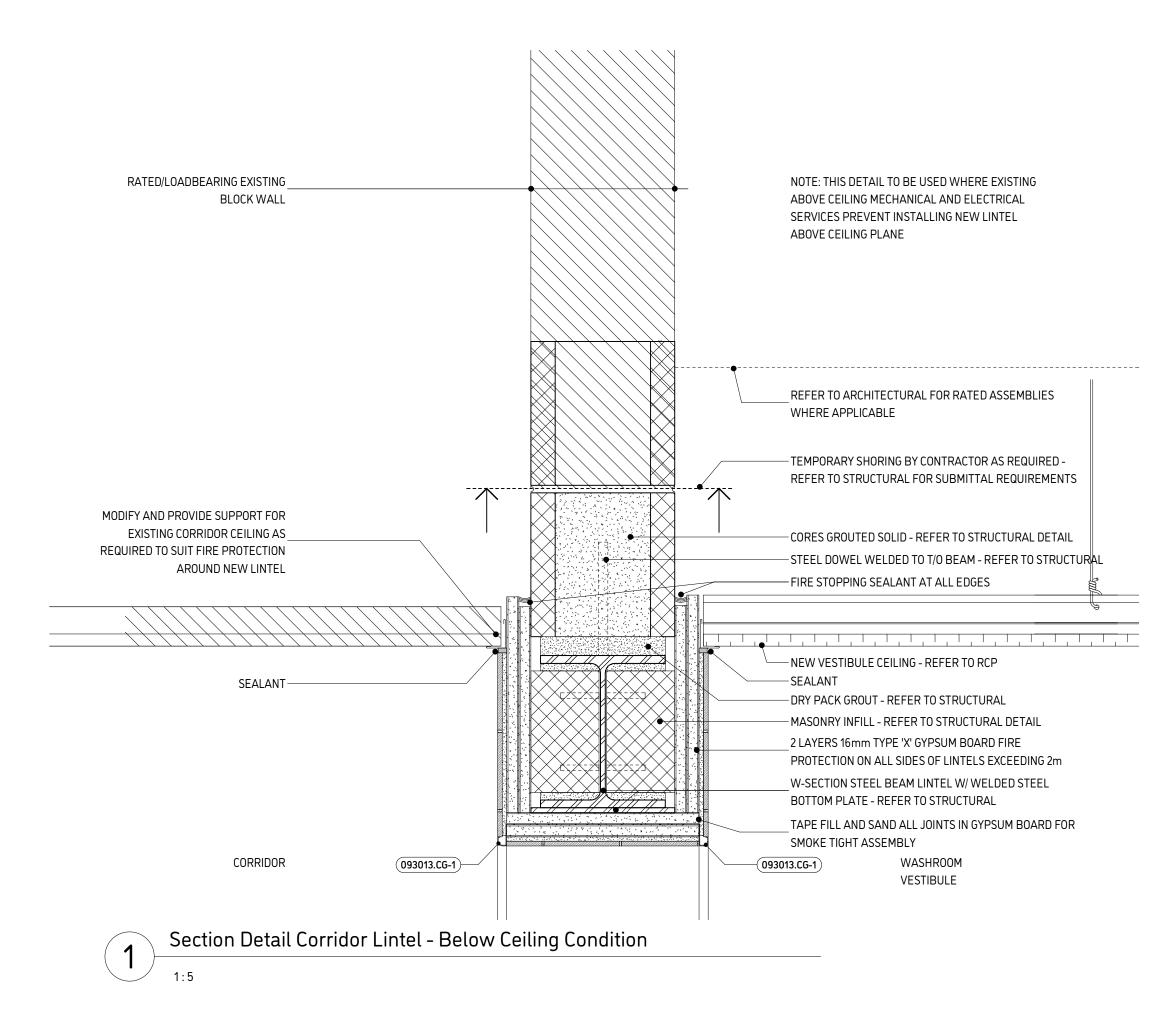
3/25/2025 2:48:37 PM
RFT B25-03
JL
JLA

Revisions

LINTEL ABOVE CEILING - RATED

Sheet

DSK 05.1





ISSUED FOR

TENDER and BUILDING PERMIT

MARCH 2025



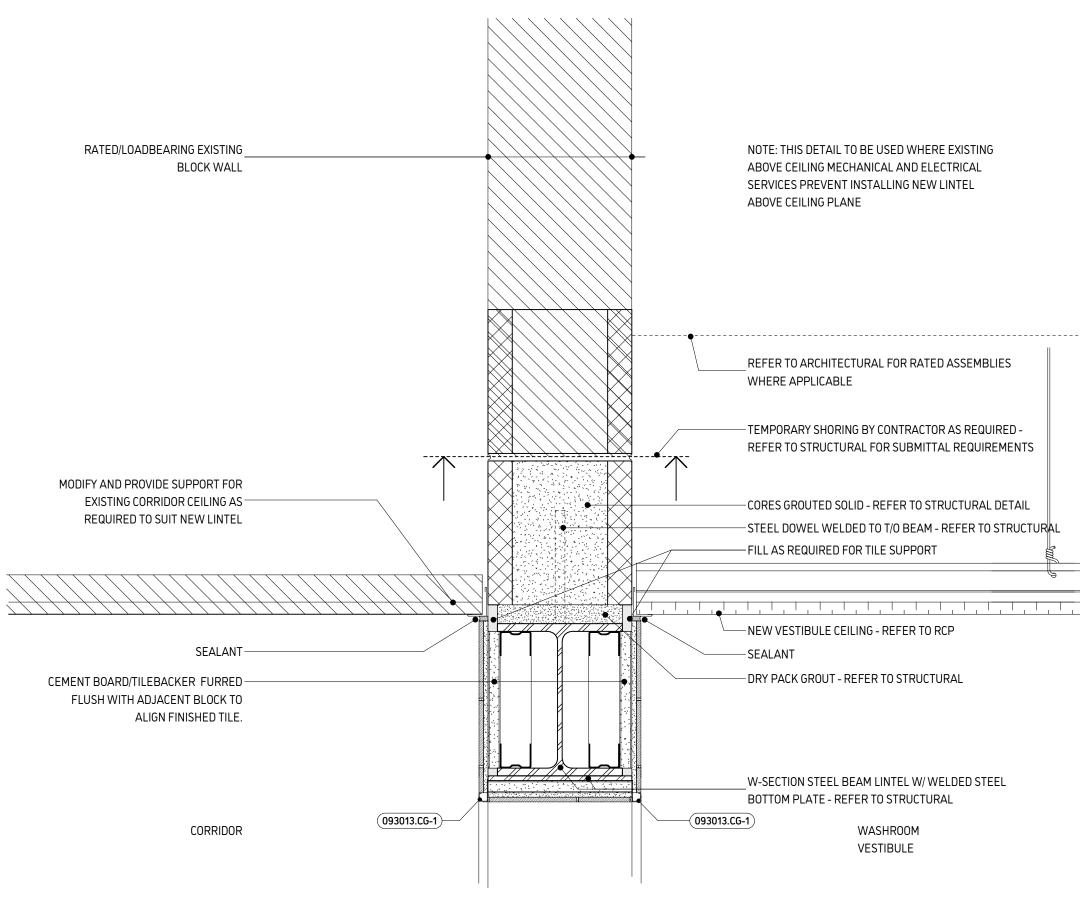
3/25/2025 2:48:37 PM
RFT B25-03
JL
JLA

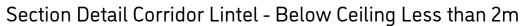
Revisions

LINTEL BELOW CEILING - RATED

Sheet

DSK 05.2





1



RFT B25-03 WASHROOM UPGRADES SUMMER 2025

ISSUED FOR

TENDER and BUILDING PERMIT

MARCH 2025



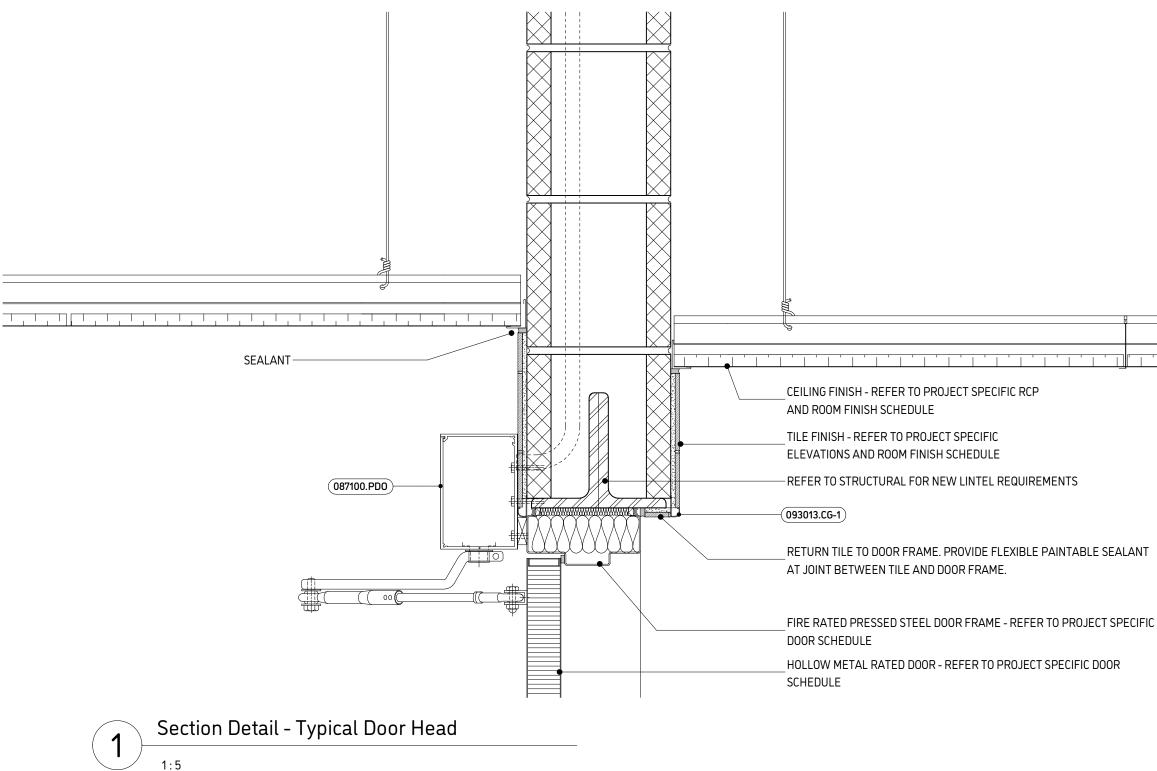
DATE:	3/25/2025 2:48:38 PM
PROJECT NO:	RFT B25-03
DRAWN:	JL
CHECKED:	Checker

Revisions

LINTEL BELOW CEILING - NON RATED

Sheet

DSK 05.2A






ISSUED FOR

TENDER and BUILDING PERMIT

MARCH 2025



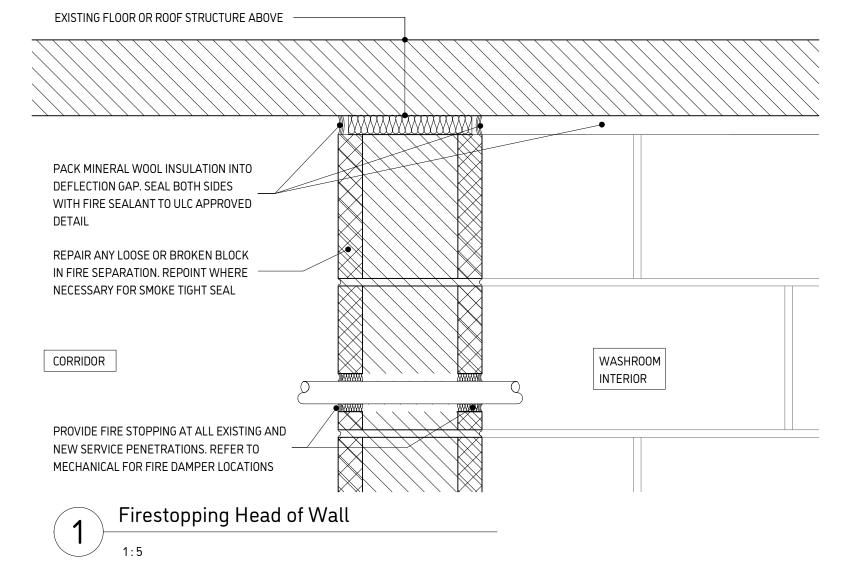
3/25/2025 2:48:38 PM
RFT B25-03
JL
JLA

Revisions

Title **TYPICAL DOOR** HEAD

Sheet

DSK 05.3






ISSUED FOR

TENDER and BUILDING PERMIT

MARCH 2025



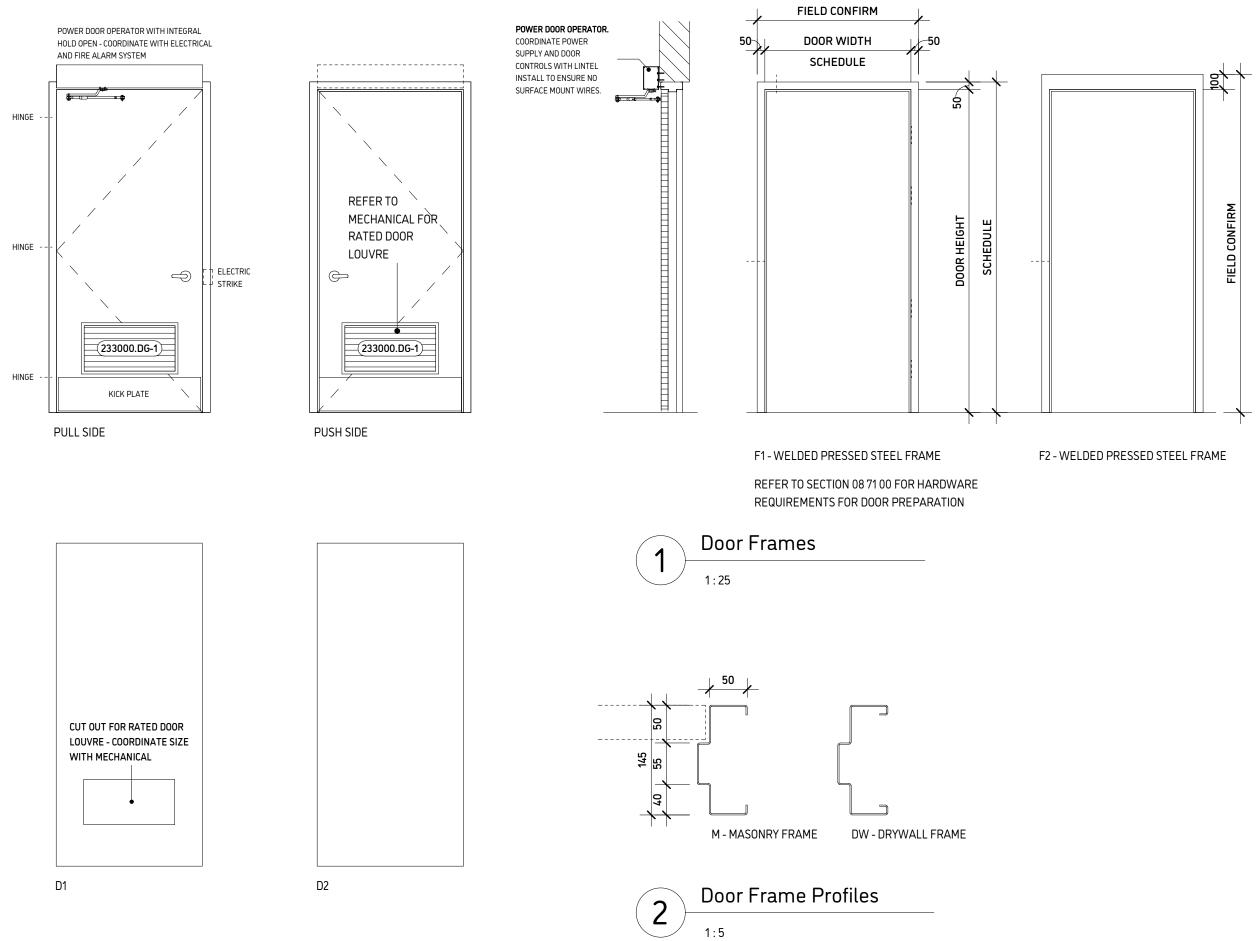
DATE:	3/25/2025 2:48:38 PM
PROJECT NO:	RFT B25-03
DRAWN:	JL
CHECKED:	JLA

Revisions

FS-FIRESTOPPING

Sheet

DSK 07.1





ISSUED FOR

TENDER and BUILDING PERMIT

MARCH 2025



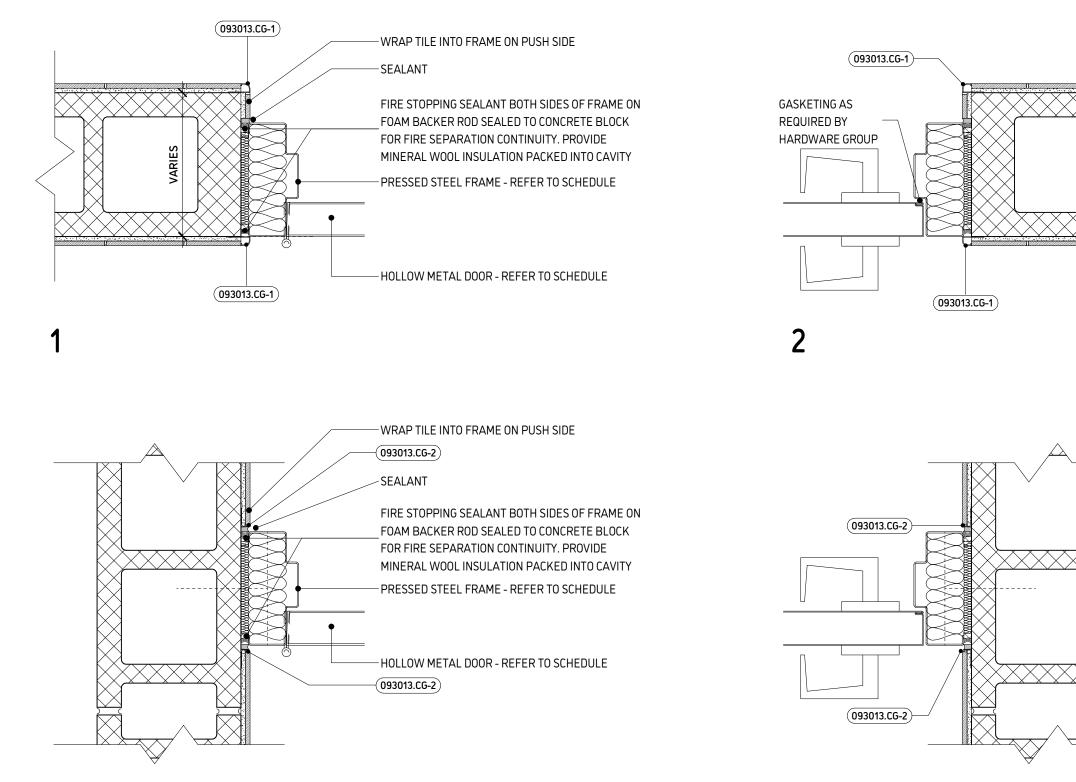
3/25/2025 2:48:38 PM
RFT B25-03
JL
JLA

Revisions



Sheet

DSK 08.0






ISSUED FOR

TENDER and BUILDING PERMIT

MARCH 2025



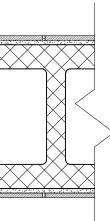
3/25/2025 2:48:38 PM
RFT B25-03
JL
JLA

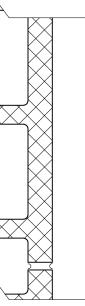
Revisions

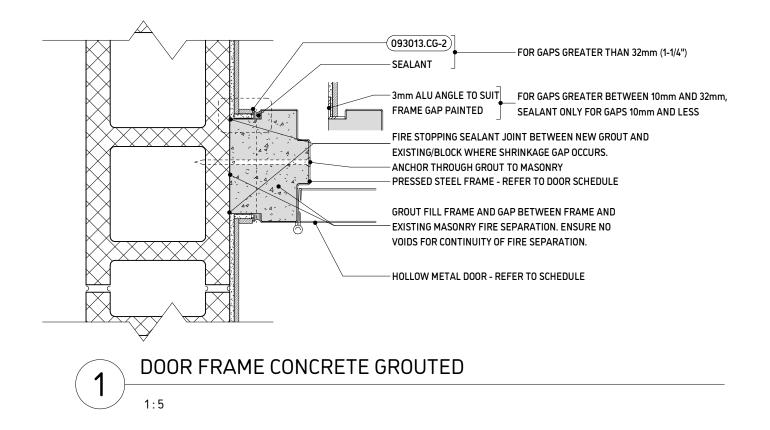
DOOR FRAMES MASONRY

Sheet

DSK 08.1










ISSUED FOR

TENDER and BUILDING PERMIT

MARCH 2025

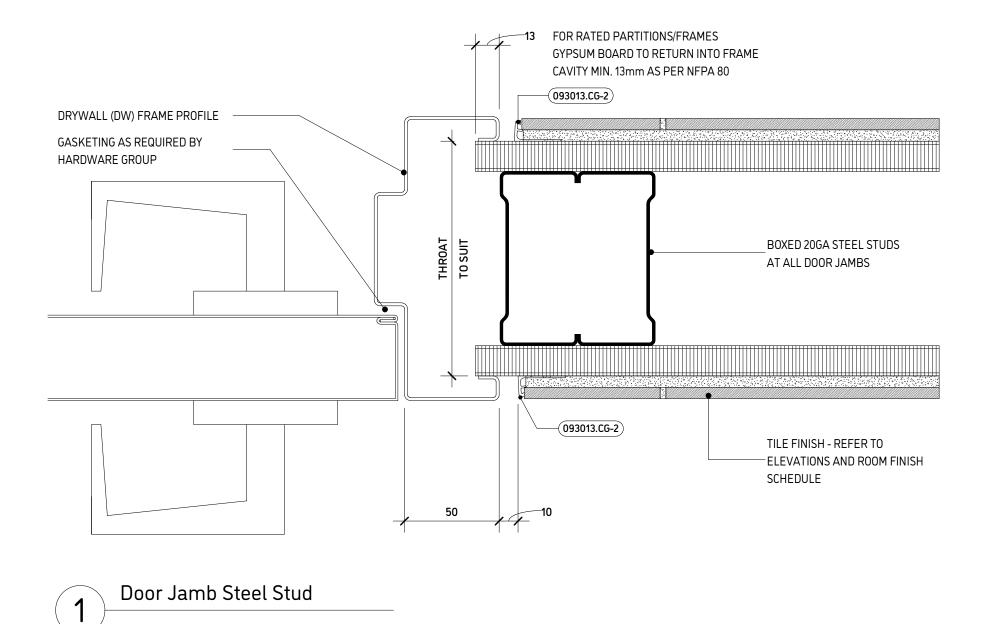


DATE:	3/25/2025 2:48:39 PM
PROJECT NO:	RFT B25-03
DRAWN:	JL
CHECKED:	Checker

Revisions

Title DOOR FRAMES CONCRETE GROUTED Sheet

DSK 08.1A



1:2




RFT B25-03 WASHROOM UPGRADES SUMMER 2025

ISSUED FOR

TENDER and BUILDING PERMIT

MARCH 2025



3/25/2025 2:48:39 PM
RFT B25-03
JL
JLA

Revisions

DOOR FRAMES STEEL STUD

Sheet

DSK 08.2

GENERAL NOTES - ASSEMBLIES

1. Refer to Room Finish Schedule and elevations for interior finishes.

2. Ensure substrate tolerance requirements of subsequent finish trade are met or exceeded. 3. Painted gypsum board walls in a raking light from windows or interior electric light such as wall washing, valance or cove lighting are to receive skim coat to achieve uniform appearance and mitigate shadowing.

3. Extend and anchor all new walls to underside of structure above. Provide deflection track to suit anticipated structure deflection.

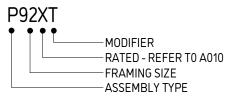
4. Fire separations:

a) Are to extend to underside of structural roof deck/floor assembly above and,

b) are to be sealed full perimeter to nearest adjacent fire rated assembly with ULC approved fire stop system to achieve a continuous uninterrupted system.

5. Glass matt reinforced gypsum board tile backer wallboard or cement board is to be used in all wet locations as substrate for wall tile installations. Note: all washrooms are considered wet locations. 6. Provide wood blocking within stud wall cavities in all locations to receive wall mounted accessories and equipment, coordinate with Div. 10, mechanical and electrical drawings, specifications and manufacturer's installation instructions for requirements.

PARTITION ASSEMBLY CODES



ASSEMBLY TYPES

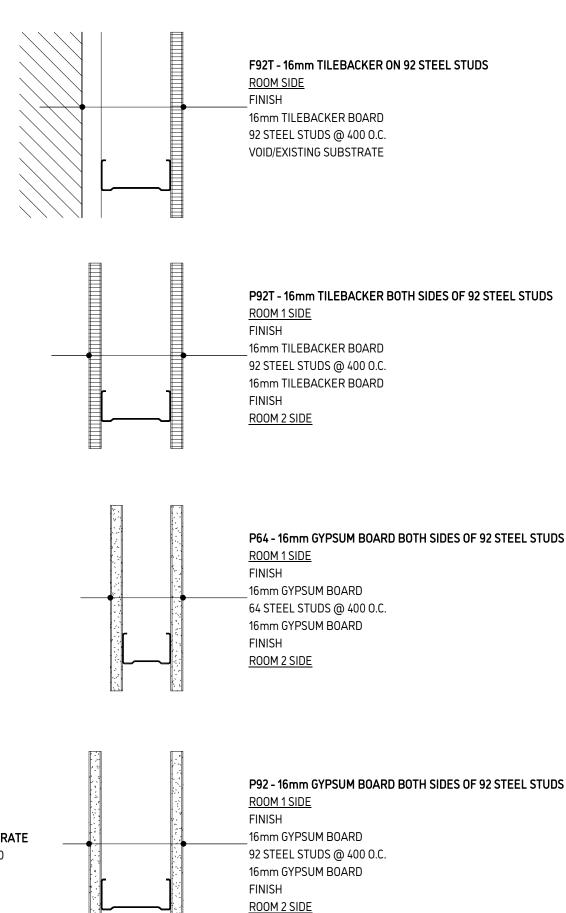
F - FURRING **FP - FIRE PROOFING** P - STEEL STUD PARTITION **CB - CONCRETE BLOCK**

SIZES

STEEL STUDS/FURRING 22 - 22mm FURRING CHANNEL XX - Z-GIRT TO SUIT DIMENSION 41 - 41mm/1-7/8" STEEL STUD 64 - 64mm/2-1/2" STEEL STUD 92 - 92mm/3-5/8" STEEL STUD 102 - 102mm/4" STEEL STUD 152 - 152mm/6" STEEL STUD 203 - 203mm/8" STEEL STUD

MODIFIERS

A - ACOUSTIC INSULATION HD - HIGH IMPACT GYPSUM BOARD I - THERMAL INSULATION T - TILEBACKER V - VAPOUR BARRIER WR - WATER RESISTANT





2

FP2 - 2 LAYERS 16mm TYPE 'X' GYPSUM BOARD OVER SUBSTRATE/STRUCTURE 16mm TYPE 'X' GYPSUM BOARD ALL JOINTS FILLED AND TAPED. SANDED

AND PRIMED WHERE EXPOSED TO VIEW.

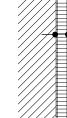
FP1 - 16mm TYPE 'X' GYPSUM BOARD OVER

ALL JOINTS FILLED AND TAPED. SANDED AND

SUBSTRATE/STRUCTURE

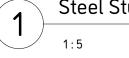
16mm TYPE 'X' GYPSUM BOARD

PRIMED WHERE EXPOSED TO VIEW.



TB - TILEBACKER OVER SUBSTRATE

13mm TILEBACKER SECURED TO SUBSTRATE.





Steel Stud Assemblies

GYPSUM FIREPROOFING ASSEMBLIES

1:5




RFT B25-03 WASHROOM UPGRADES SUMMER 2025

ISSUED FOR

TENDER and BUILDING PERMIT

MARCH 2025

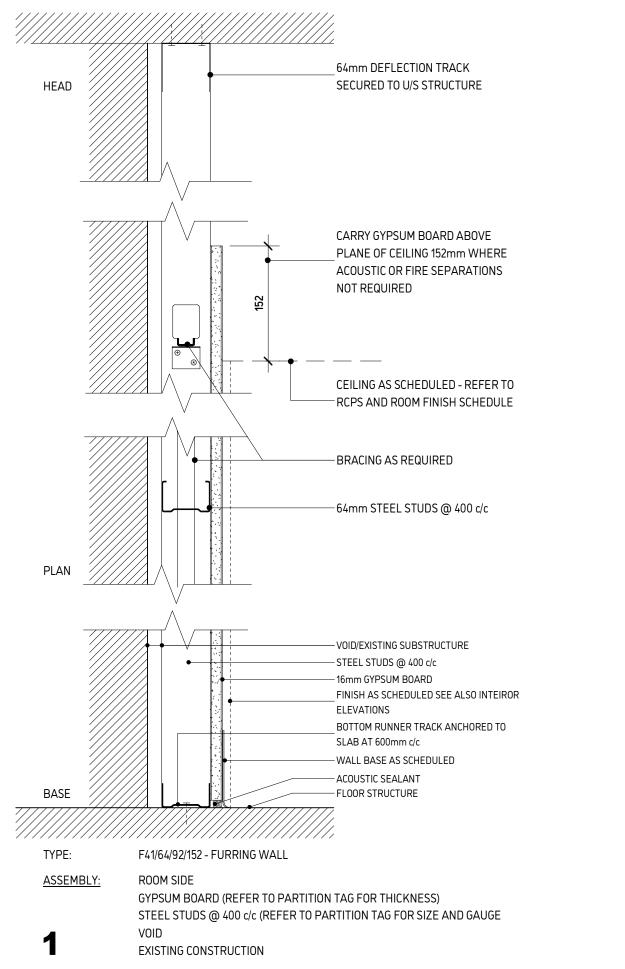


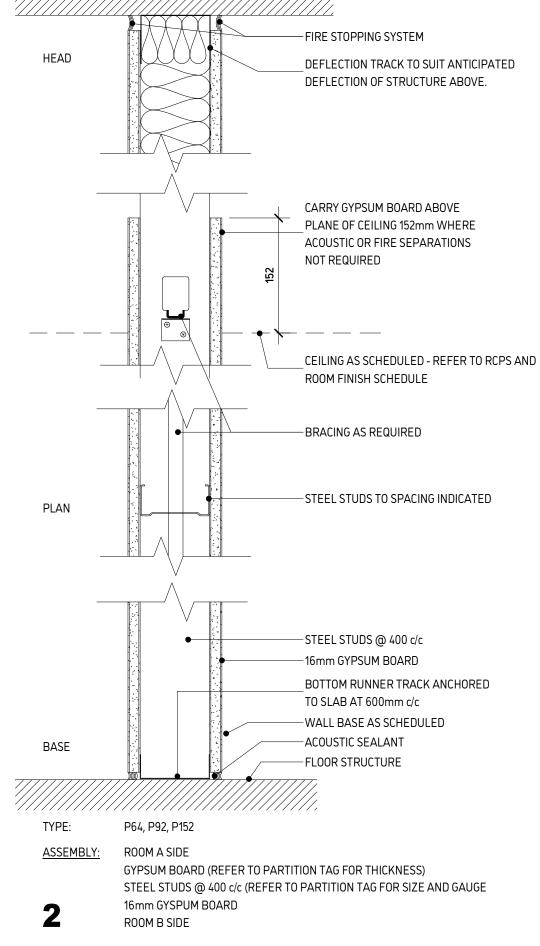
3/25/2025 2:48:39 PM
RFT B25-03
JL
JLA

Revisions

Title **P-PARTITION ASSEMBLIES**

Sheet







ISSUED FOR

TENDER and BUILDING PERMIT

MARCH 2025

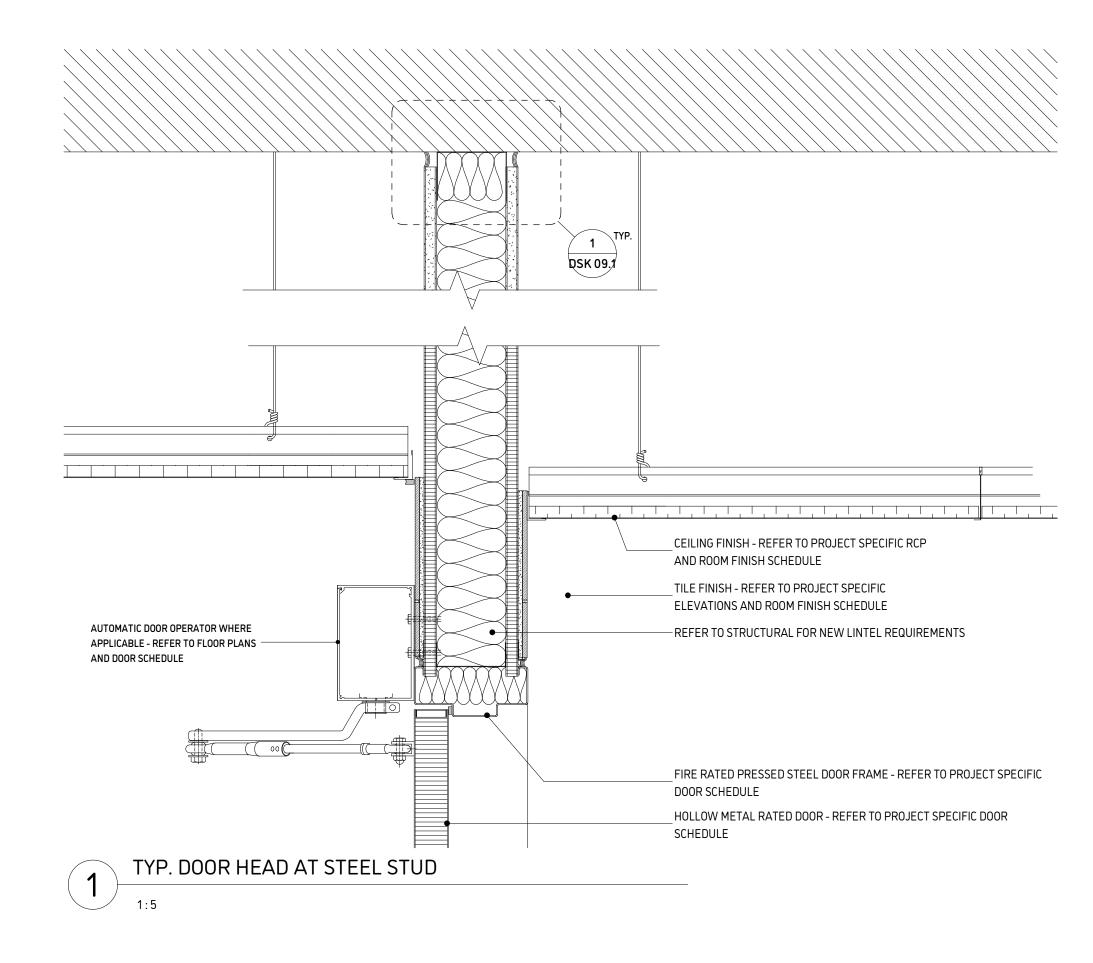


DATE:	3/25/2025 2:48:39 PM
PROJECT NO:	RFT B25-03
DRAWN:	JL
CHECKED:	JLA

Revisions

Title **STEEL STUD ASSEMBLIES**

Sheet






ISSUED FOR

TENDER and BUILDING PERMIT

MARCH 2025



3/25/2025 2:48:39 PM
RFT B25-03
JL
Checker

Revisions

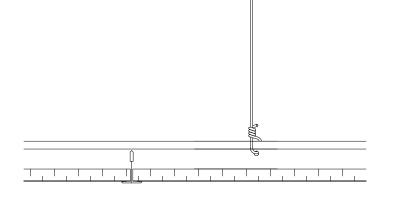
TYP. DOOR HEAD AT STEEL STUD

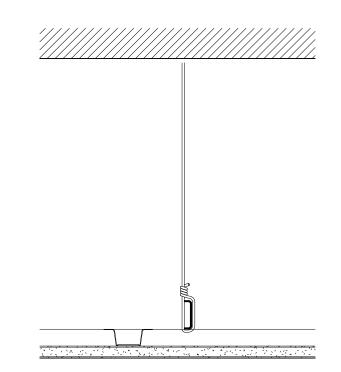
Sheet

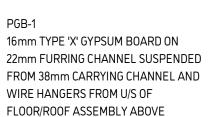


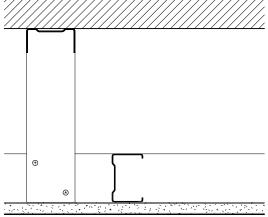
ACT-2/ACT-4 ACT-2: 610 x 610 FIRE GUARD ACT-4: 610 x 1220 FIRE GUARD ACOUSTIC TILE CEILING SUSPENDED FROM STRUCTURE ABOVE

ACT-1/ACT-3 ACT-1: 610 x 610 ACOUSTIC TILE CEILING ACT-3: 610 x 1220 ACOUSTIC TILE CEILING SUSPENDED FROM STRUCTURE ABOVE

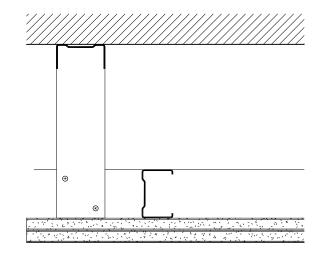




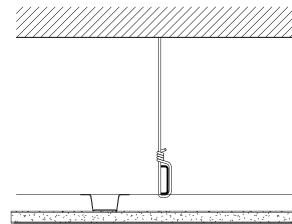




PGB-2 BULKHEAD 16mm GYPSUM BOARD ON 64mm STEEL STUDS @ 400 c/c SUSPENDED BY STEEL STUD HANGERS TO U/S FLOOR/ROOF ASSEMBLY ABOVE

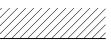


PGB-3 1HR FRR RATED MEMBRANE CEILING 2 LAYERS 16mm TYPE 'X' GYPSUM BOARD 64mm STEEL STUDS @ 400 c/c SUSPENDED BY STEEL STUD HANGERS TO U/S EXISTING STRUCTURE ABOVE



PGB-4

1 LAYER 16mm MOISTURE RESISTANT GYPSUM BOARD ON 22mm FURRING CHANNEL SUSPENDED FROM 38mm CARRYING CHANNEL AND WIRE HANGERS FROM U/S OF FLOOR/ROOF ASSEMBLY ABOVE






RFT B25-03 WASHROOM UPGRADES SUMMER 2025

ISSUED FOR

TENDER and BUILDING PERMIT

MARCH 2025

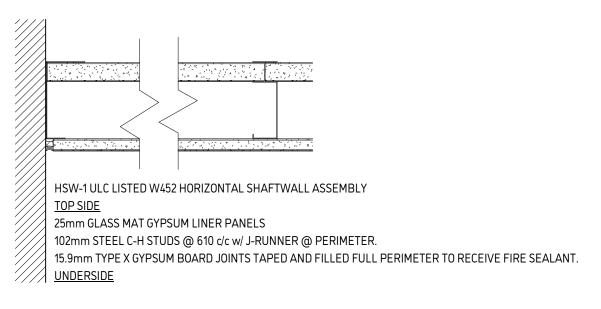


DATE:	3/25/2025 2:48:39 PM
PROJECT NO:	RFT B25-03
DRAWN:	JL
CHECKED:	JLA

Revisions

Title CEILING **ASSEMBLIES**

Sheet








ISSUED FOR

TENDER and BUILDING PERMIT

MARCH 2025

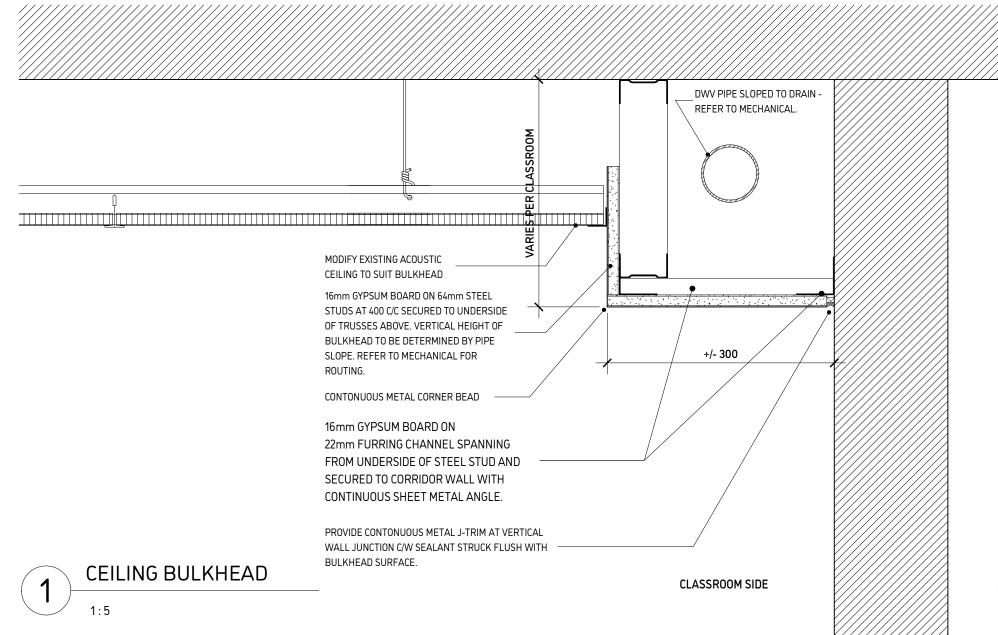


3/25/2025 2:48:40 PM
RFT B25-03
JL
JMTL

Revisions

SHAFTWALL ASSEMBLIES

Sheet





ISSUED FOR

TENDER and BUILDING PERMIT

MARCH 2025



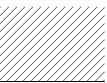
DATE:	3/25/2025 2:48:40 PM
PROJECT NO:	RFT B25-03
DRAWN:	JL
CHECKED:	Checker

Revisions

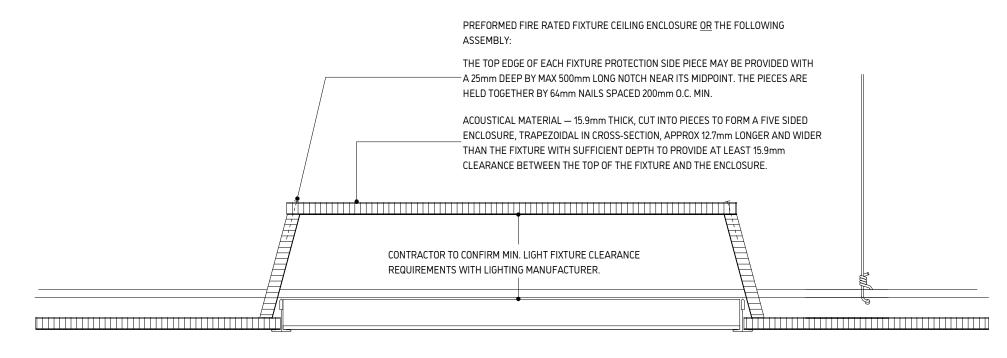
CEILING BULKHEAD

Sheet

DSK 09.5



CORRIDOR SIDE



MEMBRANE CEILING FIXTURE ENCLOSURE

1

1:5



RFT B25-03 WASHROOM UPGRADES SUMMER 2025

ISSUED FOR

TENDER and BUILDING PERMIT

MARCH 2025



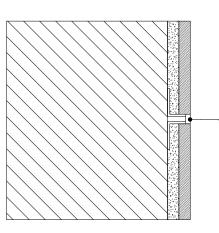
DATE:	3/25/2025 2:48:40 PM
PROJECT NO:	RFT B25-03
DRAWN:	JL
CHECKED:	Checker

Revisions

Title MEMBRANE CEILING FIXTURE ENCLOSURE Sheet

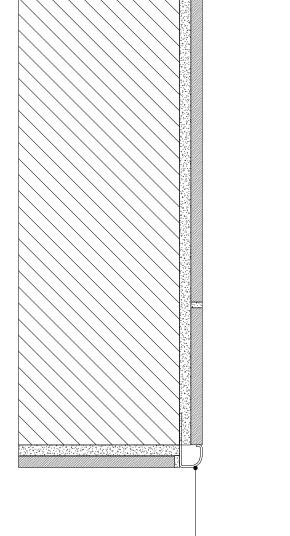


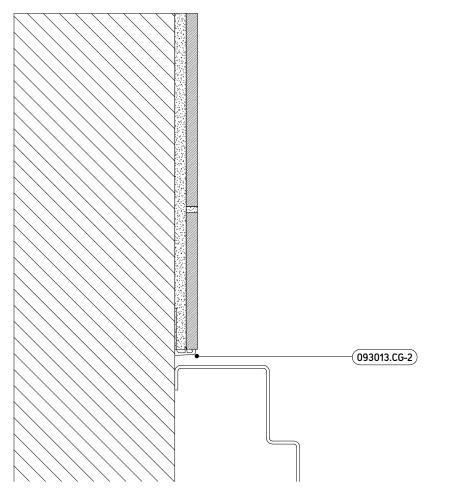
CJ-1 - SCHLUTER DILEX-BWS



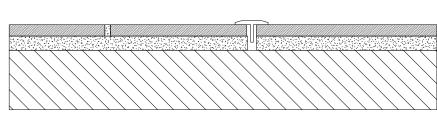




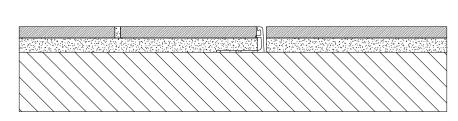




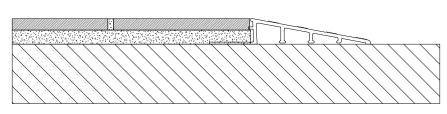




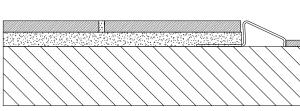
TS4 - SCHLUTER SCHIENE



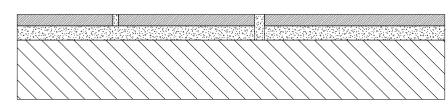
TS3 - SCHLUTER RAMP

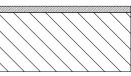


TS2 - SCHLUTER RENO



TS1 - FLUSH TRANSITION







RFT B25-03 WASHROOM UPGRADES SUMMER 2025

ISSUED FOR

TENDER and BUILDING PERMIT

MARCH 2025

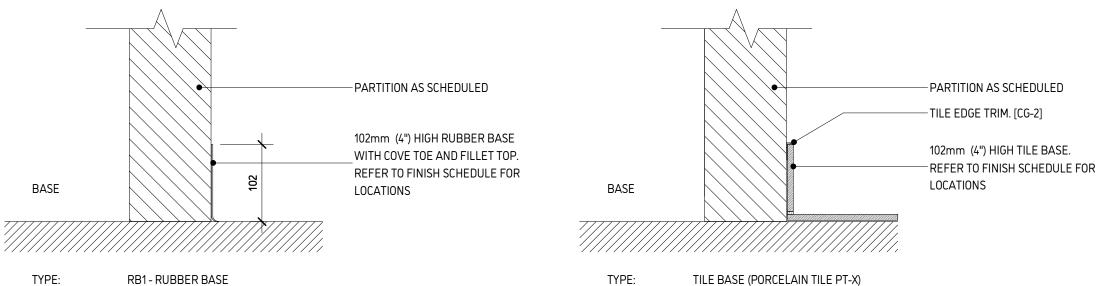


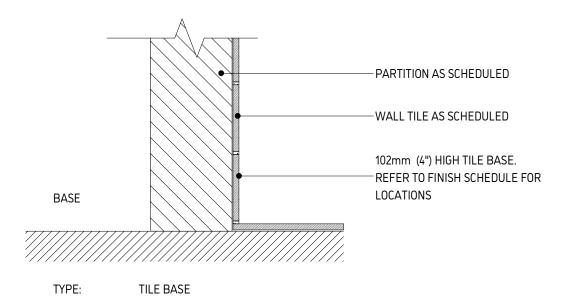
3/25/2025 2:48:40 PM
RFT B25-03
JL
JLA

Revisions

Title TILE ACCESSORIES

Sheet








ISSUED FOR

TENDER and BUILDING PERMIT

MARCH 2025



3/25/2025 2:48:40 PM
RFT B25-03
JL
JLA

Revisions

Title **TILE BASE** DETAILS

Sheet







WASHROOM SIGNAGE

REFER TO SPECIFICATION SECTION 10 14 00	
SIGN DIMENSIONS:	150mm WIDE X 200mm TALL
SIGN COLOURS:	BLACK MAIN FIELD WHITE RAISED FIGURES WHITE RAISED TEXT WHITE TACTILE BRAILLE LETTERING
MOUNTING HEIGHT:	TOP OF SIGN NOT TO EXCEED 1500mm AFF REFER TO ELEVATIONS FOR OTHER DIMENSIONS.
MOUNTING METHOD:	SELF ADHESIVE DOUBLE SIDED TAPE
SIGN TYPES:	
SN-1:	GIRL'S WASHROOM BARRIER FREE C/W TACTILE BRAIL

SN-1:	GIRL'S WASHROOM BARRIER FREE C/W TACTILE BRAILLE LETTERING
SN-1A:	GIRL'S WASHROOM
SN-2:	BOY'S WASHROOM BARRIER FREE C/W TACTILE BRAILLE LETTERING
SN-2A:	BOY'S WASHROOM
SN-3:	UNIVERSAL WASHROOM BARRIER FREE C/W TACTILE BRAILLE LETTERING
SN-4:	FEMALE STAFF WASHROOM BARRIER FREE C/W TACTILE BRAILLE LETTERING
SN-4A:	FEMALE STAFF WASHROOM
SN-5:	MALE STAFF WASHROOM BARRIER FREE C/W TACTILE BRAILLE LETTERING
SN-5A:	MALE STAFF WASHROOM
SN-6:	ALL GENDER STAFF WASHROOM
SN-7:	ALL GENDER WASHROOM BARRIER FREE C/W TACTILE BRAILLE LETTERING
SN-7A:	ALL GENDER WASHROOM

TEXT ON SIGNS TO READ: SN-1, SN-2: "GIRL'S WASHROOM"

SN-2, SN2A:	"BOY'S WASHROOM"
SN-3:	"UNIVERSAL WASHROOM"
SN-4, SN-4A:	"FEMALE STAFF WASHROOM"
SN-5, SN-5A:	"MALE STAFF WASHROOM"
SN-6:	"ALL GENDER STAFF WASHROOM"
SN-7, SN-7A:	"ALL GENDER WASHROOM"

Signage 1 1:25



RFT B25-03 WASHROOM **UPGRADES SUMMER** 2025

ISSUED FOR

TENDER and BUILDING PERMIT

MARCH 2025



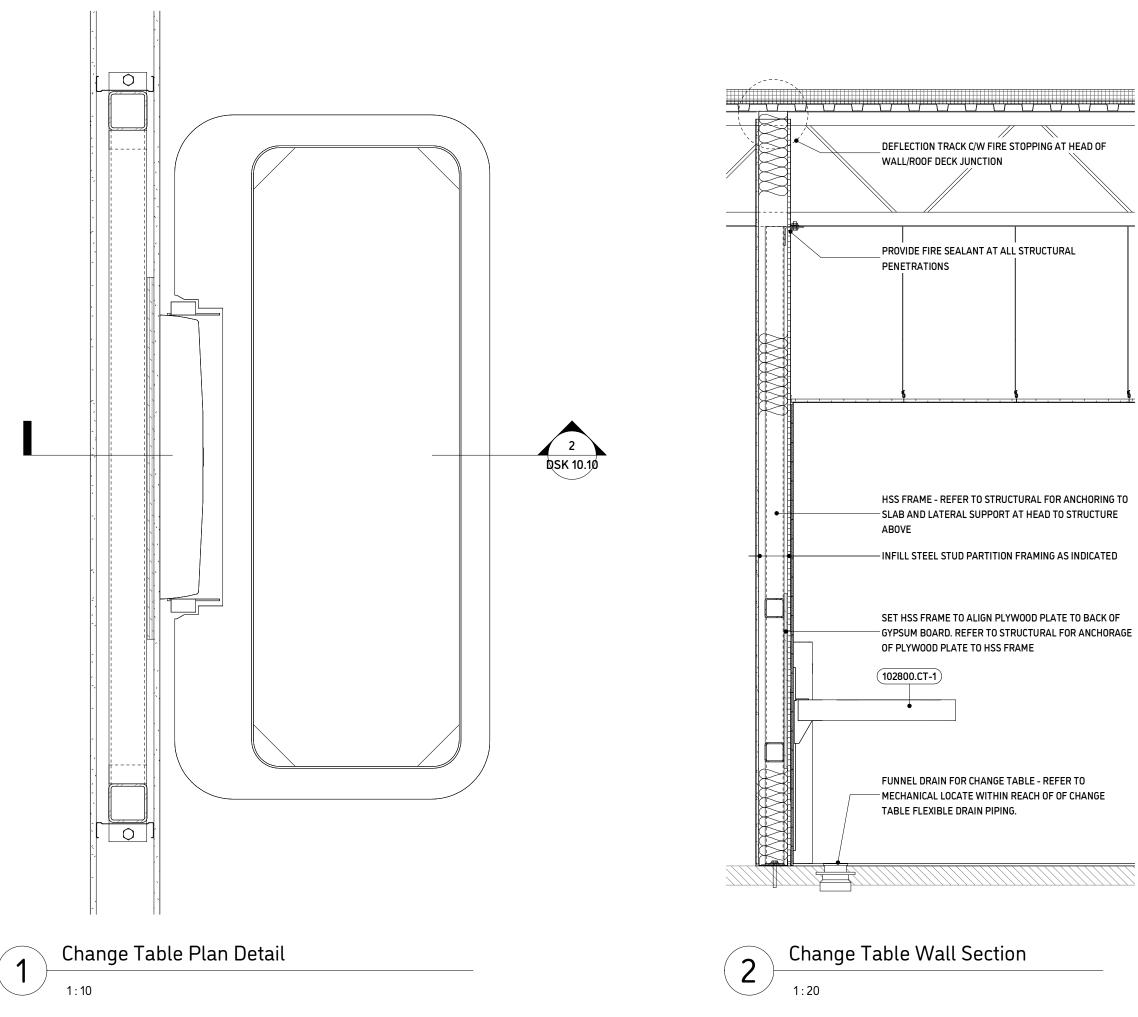
DATE:	3/25/2025 2:48:41 PM
PROJECT NO:	RFT B25-03
DRAWN:	JL
CHECKED:	JLA

Revisions



Sheet

DSK 10.1

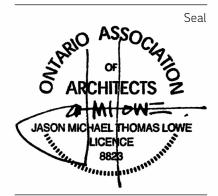




ISSUED FOR

TENDER and BUILDING PERMIT

MARCH 2025



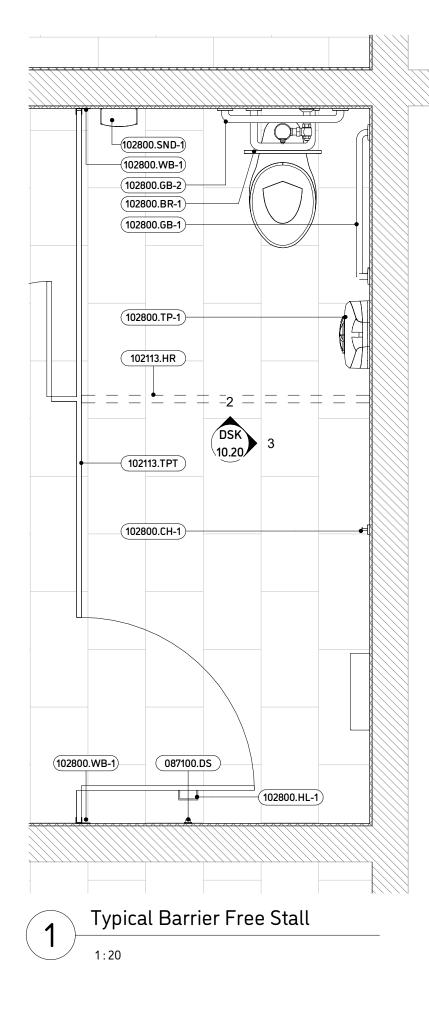
DATE:	3/25/2025 2:48:41 PM
PROJECT NO:	RFT B25-03
DRAWN:	JL
CHECKED:	Checker

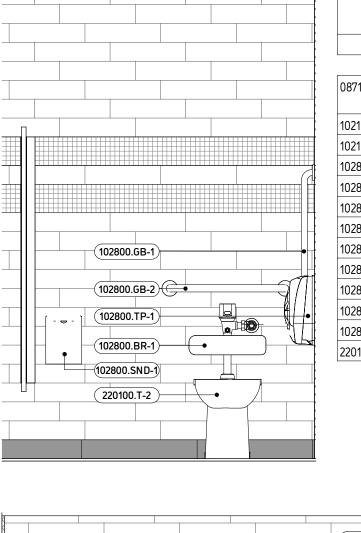
Revisions

Title **CHANGE TABLE** DETAILS

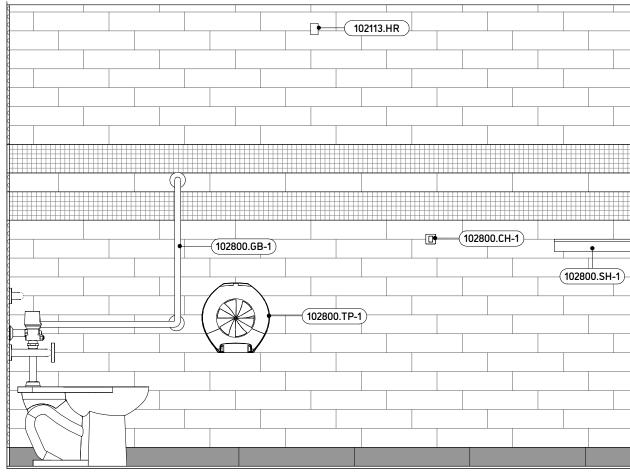
Sheet

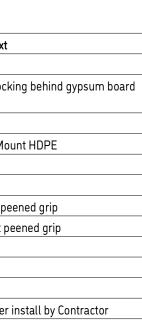
DSK 10.10

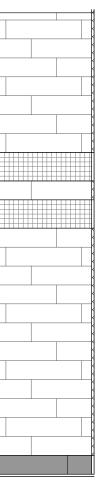




Keynote Legend
Keynote Text
DOOR STOP - wall mounted. Provide bloc
in steel stud partitions.
HEADRAIL
TOILET PARTITION - 0/H Braced Floor Mo
BACK REST
COAT HOOK
GRAB BAR - Stainless Steel, 90 Degree pe
GRAB BAR - Stainless Steel 24" Straight p
HANDLE - Toilet Stall Door Handle
SHELF - Stainless Steel
SANITARY NAPKIN DISPOSAL
TOILET PAPER HOLDER supply by Owner
WALL BRACKET
TOILET T-2. Refer to mechanical.









ISSUED FOR

TENDER and BUILDING PERMIT

MARCH 2025



DATE:	3/25/2025 2:48:42 PM
PROJECT NO:	RFT B25-03
DRAWN:	JL
CHECKED:	Checker

Revisions

Title TYPICAL BARRIER FREE STALL Sheet

DSK 10.20